Mixed Media Techniques For Painting On More Than 35 Different Surfaces

Are you tired of sticking to traditional canvases and paper for your painting projects? Explore the world of mixed media techniques and discover a whole new range of surfaces to express your creativity! In this article, we will delve into the exciting realm of mixed media and discuss how you can use various materials to create stunning artworks on more than 35 different surfaces.

1. Wood

Wood is an incredibly versatile surface for mixed media projects. Whether it's plywood, MDF, or reclaimed wooden boards, they all offer unique textures and opportunities for experimentation. Try sanding the wood to create a smooth surface or leave it rough for a more rustic feel. You can use acrylic paints, watercolors, or even wood stain to bring your artwork to life.


2. Canvas Boards

If you want a traditional painting surface with a twist, opt for canvas boards. They are lightweight, easy to work with, and can handle various mixed media techniques. Apply gesso before starting your artwork to ensure better paint adhesion and durability. Combine acrylics, inks, and collage elements to add depth and dimension to your paintings.

Alternative Art Surfaces: Mixed-Media Techniques for Painting on More Than 35 Different Surfaces

by Sandra Duran Wilson (Kindle Edition)

★★★★★ 4.6 out of 5
Language : English
File size : 200779 KB



Text-to-Speech : Enabled
Enhanced typesetting: Enabled
Print length : 144 pages
Screen Reader : Supported



3. Metal

Metal surfaces, such as aluminum panels or tin cans, add a modern and industrial aesthetic to your mixed media artworks. Experiment with different metal textures, and consider incorporating patina or rust effects for a weathered look. Acrylic paints and metallic markers work exceptionally well in creating striking contrasts and metallic accents.

4. Glass

Painting on glass surfaces opens up an entirely new world of possibilities. Create stunning stained-glass effects with acrylic paints or glass stains. You can also use glass as a collage element by layering it with other materials. To add a touch of elegance, incorporate gold leaf or etchings into your glass artworks.

5. Fabric

Textile enthusiasts will love exploring mixed media techniques on fabric. Use fabric dyes, fabric paints, or even bleach to create intricate patterns and designs. Experiment with different types of fabric, such as cotton, silk, or denim, to achieve various textures and effects. Consider incorporating stitching or embroidery to add extra detail to your mixed media fabric creations.

6. Plastic

Plastic is a versatile and readily available surface for mixed media projects. From plastic sheets and bottles to old CDs, the possibilities are endless. Use acrylic paints, permanent markers, or heat embossing techniques to transform humble plastic into stunning works of art. Explore the transparency of plastic by layering multiple sheets to create depth and visual interest.

7. Tiles

Bring your mixed media skills to the world of home decor by painting on tiles. Ceramic or porcelain tiles offer a smooth and durable surface for your artwork. Experiment with alcohol inks, acrylic paints, or even resin to create beautiful coasters, trivets, or wall hangings. You can also try tile mosaic techniques by using broken tiles or ceramic pieces.

8. Rocks

Add a touch of nature to your mixed media artworks by painting on rocks. Pebbles or larger stones offer unique shapes and textures for your creations. Acrylic paints, markers, or even resin can be used to transform ordinary rocks into miniature masterpieces. Rocks can be displayed as individual art pieces or used as components in larger mixed media projects.

9. Leather

Explore the world of mixed media on leather surfaces for a touch of elegance and durability. Use leather paints, fabric markers, or even pyrography techniques to create stunning designs on leather journals, wallets, or belts. Incorporate stitching or embossing to add extra texture and detail to your leather creations.

10. Book Pages

Give new life to old books by incorporating their pages into your mixed media projects. Whether you use entire pages or tear them into pieces, book pages add a touch of nostalgia and vintage charm. Combine acrylic paints, collage elements, and stamped images to create visually captivating artworks on this unique surface.

11. Newsprint

Don't throw away yesterday's newspaper just yet. Newsprint provides an excellent surface for mixed media projects with its thin and versatile nature. Acrylic paints, ink sprays, and even charcoal pencils work incredibly well on newsprint. Layer different newsprint pieces to create collage effects or use torn strips to create texture and movement in your artworks.

These are just a few examples of the myriad of surfaces you can explore when venturing into the world of mixed media techniques for painting. Remember, the key is to experiment, push boundaries, and let your creativity guide you. Embrace the freedom of mixed media and transform everyday objects into extraordinary works of art!



Alternative Art Surfaces: Mixed-Media Techniques for Painting on More Than 35 Different Surfaces

by Sandra Duran Wilson (Kindle Edition)

★★★★★ 4.6 out of 5
Language : English
File size : 200779 KB
Text-to-Speech : Enabled
Enhanced typesetting : Enabled
Print length : 144 pages

Screen Reader



: Supported

Indulge your creative curiosity and take your art off the canvas, off the board, and into the brave new world of Alternative Art Surfaces!


Mixed-media powerhouse duo Darlene Olivia McElroy and Sandra Duran Wilson, authors of the best-selling books Image Transfer Workshop, Surface Treatment Workshop and Mixed Media Revolution, blaze new creative territory with more than 100 techniques for working on more than 35 unique surfaces in this, their jam-packed fourth book!You'll find something new and exciting on every page:

- More than 35 alternative surfaces, including galvanized tin, mica, rawhide,
 nylon, unsanded grout, slate, spray foam and more
- More than 100 techniques for painting, sculpting, creating textures, encasing, carving, printing, transferring and more
- More than 125 tips for troubleshooting, preparing your surfaces, finishing and mounting your art, and taking your work to the next level
- More than 50 inspiring finished pieces of art showcasing the surfaces and techniques



The Good Housekeeping Cookbook Sunday Dinner Collector Edition

Are you tired of the same old Sunday dinner recipes? Do you want to add a dash of excitement to your family meals? Look no further than The Good...




Materials Systems and Damage: The Secret to Effective Repair and Strengthening

Have you ever wondered how buildings and structures stand tall and strong, despite the harsh tests of time and nature? It all boils down to one crucial aspect - the use of...



Possibilities That Are You

Have you ever stopped to think about the vast array of possibilities that lie within you? Each and every person is capable of achieving incredible things, but often we...



The Unofficial And Unauthorized Guide To Blake: Unveiling the Mysteries of a Legendary Artist

The Enigmatic Life of William Blake William Blake, born on November 28, 1757, was a renowned English poet, painter, and printmaker who played a significant...



The Untold Stories of Flight From Syria: Heartbreaking Refugee Journeys in Search of Safety

The Syrian Civil War, which erupted in 2011, has led to an unparalleled humanitarian crisis that continues to haunt the world. As families have been torn apart, homes...




The Mad And The Bad New York Review Classics - A Thrilling Journey Through the Depths of Madness

It is often said that the human mind is a complex and mysterious labyrinth, capable of producing both brilliance and madness. No other literary work explores this delicate...



How Donald Trump Killed The Republican Party With Racism & The Rest Of Us With

The rise and reign of Donald Trump as the 45th President of the United States marked a turning point in American politics. His campaign and presidency were marked by...



Experience the Heart-Stopping Blackout Gripping WW2 Thriller That Will Keep You On the Edge of Your Seat

Step into the world of intense suspense and non-stop action with the Blackout Gripping WW2 Thriller, a captivating journey that will transport you to the...