# Small Bedroom Design Ideas Ikea - Maximizing Space and Style

Are you struggling with limited space in your bedroom but still want it to look stylish and functional? Look no further than Ikea for innovative small bedroom design ideas. Ikea offers a wide range of furniture and storage solutions that can help you make the most of your small space while maintaining a trendy and organized aesthetic.

#### 1. Utilize Vertical Space

One of the key strategies in designing a small bedroom is to make use of vertical space. Ikea provides smart storage solutions that let you take advantage of the height of your room. Install tall wardrobes with ample shelving to store your clothes, shoes, and other personal items. Ensure that the wardrobe design complements the overall theme of your room to create a cohesive look.





### **Small Bedroom Design Ideas Ikea**

by Ann M. Galvani (Kindle Edition)



: English Language File size : 3686 KB Text-to-Speech : Enabled Enhanced typesetting: Enabled Print length : 38 pages Lending : Enabled




### 2. Opt for Multifunctional Furniture

Another great tip for small bedroom design is to choose multifunctional furniture pieces. Ikea offers a variety of beds, such as loft beds or those with built-in storage compartments, that can save you space while still providing functionality. Consider a bed with drawers underneath for extra storage or one that can be folded up into the wall during the day to create more floor space.



#### 3. Embrace Mirrors

Mirrors are a fantastic tool for creating an illusion of a bigger space. Place a large mirror on one of the walls to reflect light and visually expand the room. Ikea offers a variety of stylish and affordable mirrors that can fit into any small bedroom design. Whether you prefer a full-length mirror or a collection of smaller mirrors, incorporating them into your bedroom decor will instantly open up the space.




### 4. Choose Light and Neutral Colors

When it comes to small bedroom design, color plays a significant role. Opt for light and neutral colors, as they create an airy and spacious feel. Ikea offers a wide range of furniture and decor items in light tones, allowing you to create a cohesive and visually appealing room. Consider using white, beige, or pastel colors for walls, furniture, and bedding to give your small bedroom a fresh and open atmosphere.



### **5. Maximize Storage with Smart Organizers**

Keeping your small bedroom organized is crucial for maximizing space. Ikea provides numerous storage solutions that can help you keep everything neat and tidy. Invest in drawer organizers or baskets to effectively utilize every inch of available storage space. Install floating shelves to display your favorite decorative items while freeing up the surface area. By incorporating smart organizers, you can keep your small bedroom clutter-free and visually appealing.



### 6. Create a Cozy Reading Nook

Even in a small bedroom, you can carve out a cozy reading nook for yourself. Ikea offers comfortable and space-saving seating options like armchairs or small loveseats that can fit perfectly in a corner or by a window. Pair your seat with a stylish floor lamp and a small side table to create a dedicated spot for relaxation and reading. Adding a personal touch with cushions and throws will make it even more inviting.




### 7. Incorporate Smart Lighting

Proper lighting is essential in small bedroom design. Ikea offers a variety of lighting options that can help enhance the ambiance of your space. Consider installing wall sconces or pendant lights to save surface space on bedside tables. Use warm white bulbs to create a cozy and inviting atmosphere. Additionally, consider adding LED strip lighting underneath your furniture to give the illusion of more floor space.



#### 8. Divide the Space

If your small bedroom doubles as a workspace, consider dividing the room to create different zones. Ikea offers room dividers and modular shelving systems that can help you separate the sleeping area from the workspace effectively. This visually distinct division will give the feel of having two separate spaces within one room, making it easier to stay organized and focused.



#### 9. Add Greenery

Bringing nature into your small bedroom can instantly elevate its overall appeal. Ikea offers a variety of low-maintenance indoor plants that can thrive in limited space. Place a small potted plant on your bedside table or hang a few plants from the ceiling to add a touch of freshness and color. Greenery can make your small bedroom feel more lively and vibrant while improving air quality.



#### 10. Personalize with Accessories

Lastly, don't forget to add your personal touch to the small bedroom design. Ikea has a wide range of accessories that can help you express your style and make your space feel more like home. From artwork and photo frames to decorative cushions and rugs, choose items that reflect your personality and create a warm and inviting atmosphere.



With the right design ideas and furniture from Ikea, you can transform your small bedroom into a stylish and functional space. Maximize vertical space, choose multifunctional furniture, incorporate mirrors, use light and neutral colors, utilize smart storage organizers, create a cozy reading nook, add smart lighting, divide the space, introduce greenery, and personalize your space with accessories. The possibilities for small bedroom design are endless when you think creatively and utilize Ikea's expertise in space-saving solutions.



#### Small Bedroom Design Ideas Ikea

by Ann M. Galvani (Kindle Edition)

★★★★ 5 out of 5

Language : English

File size : 3686 KB

Text-to-Speech : Enabled

Enhanced typesetting : Enabled

Print length : 38 pages

Screen Reader : Supported

Lending



: Enabled

It might be tempting to buy the biggest bed possible to feather a luxurious nest. But doing this in a small space tends to cause a more cramped feel. Instead, choose a bed with small stature that won't choke the room, such as an iron bed with a see-through headboard and footboard. Or pick a bed with no footboard at all, such as a platform or storage bed. Doing so will keep the middle of your room open, making it feel larger.

Go for It

There are two ways to organize a small bedroom: You can make it dark and cozy with saturated berry reds or chocolate browns. Or, you can boost daylight with barely dressed windows and a light-bouncing color on the wall, such as cloud white or sunshine yellow. Either way, don't take a weak approach. You can be bold in a small space without risking too much money or effort.

Sneak In Storage

When decorating small bedrooms, every square inch is potential storage. Sure, you can stash sweater boxes under the bed, but if you boost the bed frame on blocks and add a voluminous skirt, you can hide a set of luggage under there.

Place a storage ottoman under the window to hold extra bedding. Use a chest as a bedside table to gain drawer space. When it comes to organizing a small bedroom, make the most of your closet with an organizer system. And look for wall space where you can hang a bookshelf.

Seize Opportunities in a Small Bedroom

Look for ways to make your small bedroom special. Decorate a bedroom with punchy fabrics and expressive patterns. Choose interesting lighting, such as a charming chandelier or sculptural table lamps. For a small bedroom idea that makes a statement, try an unusual headboard: Pick one that is extra tall, brightly upholstered, or curvy. And use artwork to show off your personality. It doesn't have to be pricey -- framed snapshots will do. Remember, this is the most personal space in your home, so decorate a bedroom with what makes you happy.

Let it Shine

You may want to rethink your black-out window treatments. Embrace natural light, which will help a small bedroom feel light and airy. Layer drapes and light-blocking shades for style and optimal light control.

Think Tall

Here's a small bedroom idea with staying power: Hang window treatments closer to the ceiling to make a room feel taller. Don't believe us? Have a partner hold up curtains to give it a try. It's amazing to see the instant change such a small fix can make.

Raise The Roof

Decorating a small bedroom can get extra tricky with odd nooks and corners. Use light, crisp colors to combat unique features like lower ceilings. Bright whites look luxe in any sized room, and even turn this slanted-ceiling kids' room into a

spacious play zone.

Bedside Manners

Be smart about storage when decorating a small bedroom. Employ a nightstand with drawers and shelves and install a floating shelf above for extra storage in a small bedroom. Consider room organizers for small rooms for maximum clutter control.

Soft Edges

When decorating a small bedroom, go for furniture with rounded edges. It will take up less floor space and help widen walkways. Half-circle nightstands and rounded ottomans with hidden storage compartments are the perfect small bedroom accessory.

Boho Chic

Small room decorating doesn't have to be difficult. Our best advice on how to organize a small bedroom? Add one piece of drama. In this bedroom, a suzani patterned tapestry serves as an eye-catching headboard. Pair it was other boho accessories to tie the whole room together.


Layers of Style

You may need to defy convention when it comes to design ideas for small bedrooms. Specifically, get creative with the furniture layout! In this room, the bed slightly overlaps the two windows, but the placement provides ample walkways. Just be sure to move furniture several inches away from the window to make room for blinds and curtains.




# **Small Bedroom Design Ideas Ikea - Maximizing Space and Style**

Are you struggling with limited space in your bedroom but still want it to look stylish and functional? Look no further than Ikea for innovative small bedroom design...



# War and Peace Brad Schwartz: Unveiling the Epic Journey

War and Peace, the renowned masterpiece by Leo Tolstoy, has captivated readers for over a century. Its intricate storyline, vivid characters, and profound themes continue to...



# American Idolatry: Celebrity Commodity And Reality Television

Reality television has taken the world by storm, captivating audiences with its dramatic storylines, unexpected twists, and talented individuals vying for...



# Ali Smith Buther of How to be both public library and other stories \*There goodward or All Grate, for after alread units a about story


# Public Library And Other Stories - Marvels of Knowledge and Imagination

The Public Library And Other Stories is not just a building constructed with bricks and mortar, but rather a gateway to uncharted realms of knowledge and...




# The Dark Side of Technology: Sources, Effects, and Risks of Ionizing Radiation Revealed by United Nations Scientific

As technology continues to advance at an unprecedented pace, we often find ourselves marveling at the wonders it brings to our society. From lifesaving...



## The Bells of Saint Mary: A Heartwarming Tale of Hope, Faith, and Unity

It was a crisp winter morning when the sound of church bells echoed through the small town of Saint Mary. The melodious chimes rang out, inviting people from all walks of life...



### The Ultimate Survival Guide: Your Key to Conquering Any Challenge

When faced with unexpected situations, having the knowledge and skills to survive becomes paramount. Whether you find yourself in the wilderness, caught in a...



JAMIE GASKARTH

## UK Intelligence Accountability After Iraq And Snowden - The Chatham House Insights

The Importance of Intelligence Accountability In the world of intelligence and national security, accountability is of utmost importance. The...

small bedroom design ideas small bedroom design ideas 2022

small bedroom design ideas pinterest small bedroom design ideas philippines

small bedroom design ideas minimalist small bedroom design ideas for girl

small bedroom design ideas for couples small bedroom design ideas 2023

small bedroom design ideas for guys small bedroom design ideas with king size bed